Centrifugal pumps of metal for dirty fluids

Technical data

- Delivery rate
 Q_{max} = 800 l/min
- Delivery head
 H_{max} = 55 m
- Temperature range -30 °C to +80 °C

Product features

- Centrifugal pump,
 1- to 2-stage models
- Open impellers
- Immersion depths of up to 550 mm
- Capable of running dry for short periods of time
- Operation against dead head is possible
- Special models for hydrocyclones



Main applications

- Degreasing facilities
- Filtration systems
- Hydrocyclone systems
- Machine tools
- Processing plants (e.g. for waste water)
- Recycling systems
- Washing/cleaning installations
- etc.

Fluids

- Emulsions, also with chemical additives
- Oils
- Lubricants
- Water with rustproofing additives
- Heat-transfer oils
- etc.

The percentage of contamination by volume can be relatively high, an example being the dirty-water side of filtration systems.

Temperature range: -30 °C to +80 °C (other temperatures on request).

Models for hydrocyclones

The drives of several models comprising this group were specially modified so that these pumps can also be put to efficient use in hydrocyclone installations – with delivery heads ranging from 20 to 25 m.

The pumps may only be used within the range indicated in the table, as otherwise the motor would be overloaded.

Design features

- Sealless
- Free-floating pump shaft, supported only by motor bearing
- Open impellers
- Relatively large air gap in the pump chamber
- 1- to 2-stage models
- Immersion depths of up to 550 mm

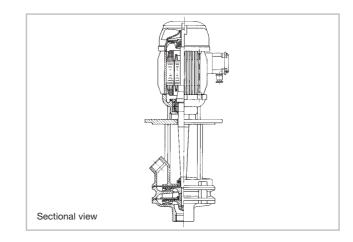
Mechanical design

Component	Material aluminum / cast iron				
Motor housing					
Pump support	cast iron				
Pump bottom	cast iron				
Intermediate chamber	cast iron				
Impeller	cast iron				
Shaft	ETG				
Antifriction bearings	radial deep-groove ball bearings with 1 side plate (Z) with permanent lubrica- tion; angular-contact ball bearing (BEGP)				

Optional material: stainless steel

Electrical design

The drive motors meet VDE regulations as well as European motor standards (DIN EN 60034-1/11.95) while also satisfying the requirements for a CE mark.



Designs in conformity with non-European regulations, e.g. Canadian Standards Association (CSA), Underwriters Laboratories INC. (UL) or special requirements, e.g. the USA or Japan, are possible. Moreover, we also produce models for special operating conditions (e.g. exposure to high humidity or dust).

The regular models have motor windings designed for continuous operation and connection to a mains voltage of 230/400 V (> 4 kW: mains voltage Δ 400 V) ±10%, 50 Hz in accordance with IEC 38/5.87. The motors can be adapted to all customary mains values on request.

	Standard	Options		
Degree of protection (DIN EN 60034-5/4.88)	IP 54	IP 55		
Insulation class	F.B			
Ambient temperature (DIN EN 60034-1/11.95)	max. 40 °C	50 °C and higher		
Relative humidity (DIN 50015)	max. 92%	95% and higher		
Site altitude (DIN EN 60034-1/11.95)	< 1000 m above sea level	on request		
Electrical parameters	< 4 kW: 230/400 V, 50 Hz 255/440 V, 60 Hz	on request		
	 > 4 kW: △ 400 V, 50 Hz △ 440 V, 60 Hz △ 460 V, 60 Hz 			
Mains operation	three-phase			
Number of poles	2 poles			
Terminal box				
 layout (DIN EN 12157) 	layout 1	layout 2, 3 or 4		
- material	plastic	light-weight metal		
- cable entry (DIN EN 50262)	M32x1.5; M25x1.5 on models for hydrocyclone systems			
		industrial plug in connector		
Protective surface coating	synthetic-resin lacquer; color: RAL 9005 (deep-black, dull)	special coatings available on request		
Special protection		integrated thermistor-type motor protection: fan cowl with canopy		

Installation and operation

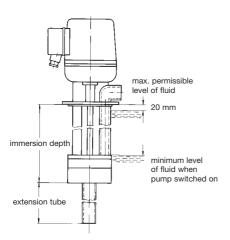
The unit is installed in a vertical position. The maximum permissible level of fluid is 20 mm beneath the mounting flange (cf. following drawing).

Brief dry runs are permissible.

Operation against dead head is possible.

Direction of rotation: to the left (counterclockwise) as viewed from above looking down on the ventilation side of the motor.

Option



PSH 740 B 300

Model with extension tube if immersion depth deviates from standard.

Please indicate electrical parameters,

When ordering spare parts, always indicate the 10-place serial number (see motor rating

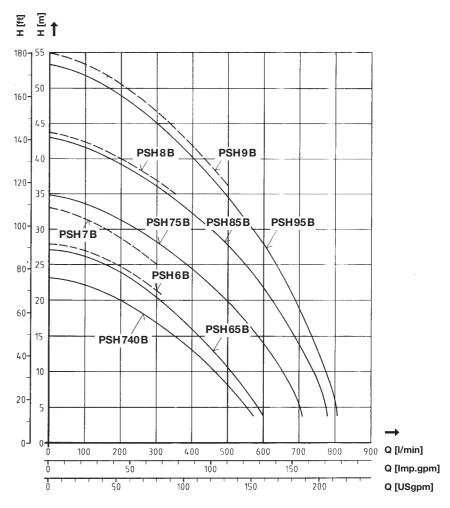
Order example

e.g. 230/400 V, 50 Hz.

Model ______ Size _____ Design state _____ Immersion depth t

plate).

Characteristics



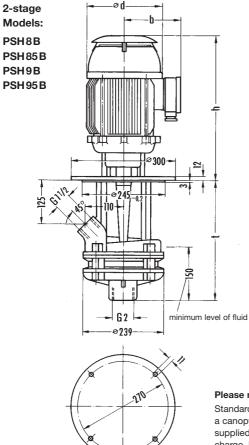
Models for hydrozyclones

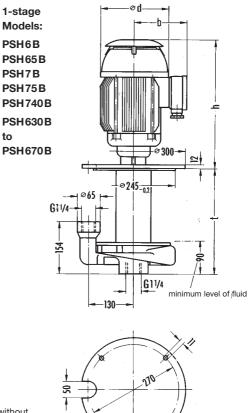
	Delivery head H [m] at delivery rate Q [l/min]							
Model	20	21	22	23	24	25		
PSH630B	75							
PSH640B	110	55						
PSH650B	150	95	45					
PSH660B	210	150	100	50				
PSH670B	300	245	185	130	80	30		

The data apply to fluids with a viscosity of 1 mm^2/s at a density of 1 kg/dm^3

Please note: All equipment may only be installed and/or assembled by qualified personnel.

Observe existing safety regulations. To avoid errors please consult our operating instructions.





Please note:

Standard ventilated motors come without a canopy. If necessary, the motors can be supplied with a protection cap at extra charge. Dimension "h" is then increased by about 30 mm.

004
02/2
0000
notice.

Dimensions and Weights					Electrical Data at 50 Hz				
Model	Immersion depth t [mm]	Weight [kg]	ø d [mm]	b [mm]	h [mm]	Rated voltage ∆/Y ±10% [V]	Rated power [kW]	Rated current ∆/Y [A]	Rated speed [rpm]
PSH6B	300 / 550	49 / 62.5	176	149	362	230 / 400	3	10.7 / 6.2	2840
PSH65B	300 / 550	52 / 65.5	260	198	448	Δ 400	5.5	11	2880
PSH7B	300 / 550	49 / 62.5	176	149	362	230 / 400	3	10.7 / 6.2	2840
PSH75B	300 / 550	72 / 85.5	260	198	448	Δ 400	5.5	11	2880
PSH740B	300 / 550	49 / 62.5	176	149	362	230 / 400	3	10.7 / 6.2	2840
PSH8B	350	66	196	155	412	230 / 400	4	13.5 / 7.8	2860
PSH85B	350	83	260	198	461	Δ 400	7.5	14.6	2890
PSH9B	350	84	260	198	461	Δ 400	7.5	14.6	2890
PSH95B	350	84	260	198	499	Δ 400	8.6	16.5	2900
PSH630B	300	43	176	149	337	230 / 400	1.5	5.7 / 3.3	2850
PSH640B	300		176	149	337	230 / 400	1.5	5.7 / 3.3	2850
PSH 650 B	300		176	149	362	230 / 400	2.2	8 / 4.6	2850
PSH 660 B	300		176	149	362	230 / 400	2.2	8 / 4.6	2850
PSH670B	300	44	176	149	362	230 / 400	3	10.7 / 6.2	2840